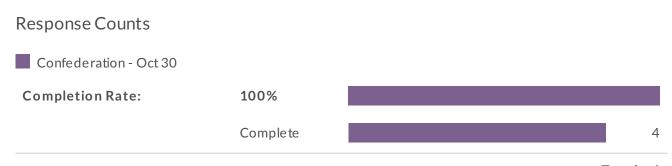


# DBplus presentation feedback Confederation College - October 30, 2019

This provides feedback from the DBplus presentation at your organization on October 30, 2019.



Totals:4

1. How well do you understand the following as a result of today's presentation?

	l learned it	llearned more	I knew it already	Istill don't understand it	Responses
My contributions	are a set pe	rcentage of m	y earnings		
Confederation - Oct 30 Count Row %	4 100%	0 0%	0	0 0%	4
Totals Total Responses Column Total	4	0	0	0	4
My employer mate	ches my con	tributions			
Confederation - Oct 30 Count Row %	3 75%	0 0%	1 25%	0 0%	4
Totals Total Responses Column Total	3	0	1	0	4
My pension will be	paid for my	/ lifetime, base	ed on a formula		
Confederation - Oct 30 Count Row %	4 100%	0 0%	0 0%	0 0%	4
Totals Total Responses Column Total	4	0	0	0	4
If I keep working, r	my pension	keeps growing	3		
Confederation - Oct 30 Count Row %	4 100%	0 0%	0 0%	0 0%	4
Totals Total Responses Column Total	4	0	0	0	4

	l learned it	llearned more	I knew it already	Istill don't understand it	Responses		
If I retire early, my	If I retire early, my pension will be reduced						
Confederation - Oct 30 Count Row %	4 100%	0 0%	0 0%	0 0%	4		
Totals Total Responses Column Total	4	0	0	0	4		
If I become full-tin	ne, I will ear	n a pension th	at will be added	to my DBplus pension			
Confederation - Oct 30 Count Row %	4 100%	0 0%	0 0%	0 0%	4		
Totals Total Responses Column Total	4	0	0	0	4		
My surviving spou	se receives	a lifetime pen	sion				
Confederation - Oct 30 Count Row %	4 100%	0 0%	0 0%	0 0%	4		
Totals Total Responses Column Total	4	0	0	0	4		
My pension will get valuable inflation protection increases in retirement							
Confederation - Oct 30 Count Row %	4 100%	0 0%	0 0%	0 0%	4		
Totals Total Responses Column Total	4	0	0	0	4		

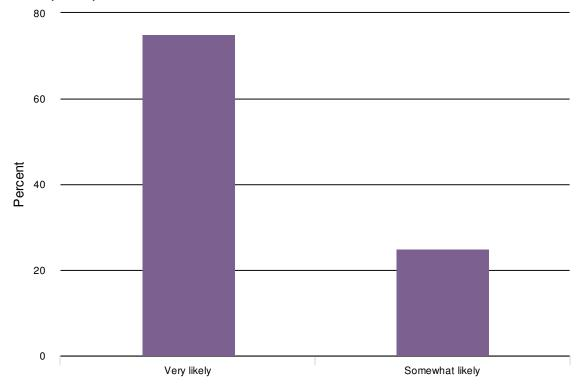
#### 2. Tell us what you think of the slides

	Very much	Somewhat	Not at all	Don't know	Responses	
Did the slides explain the idea and concepts well?						
Confederation - Oct 30 Count Row %	3 75%	1 25%	0	0	4	
Totals Total Responses Column Total	3	1	0	0	4	
Were they easy to see / r	ead?					
Confederation - Oct 30 Count Row %	4 100%	0 0%	0 0%	0	4	
Totals Total Responses Column Total	4	0	0	0	4	
Did they enhance the pre	sentation?					
Confederation - Oct 30 Count Row %	3 75%	1 25%	0	0	4	
Totals Total Responses Column Total	3	1	0	0	4	

3. What impact did the session have on your opinion of the following:

	Improved it	Improved	No	Lowered it	Lowered it	
	considerably	_		slightly		Responses
The value of your pension						
Confederation - Oct 30 Count Row %	1 25%	2 50%	1 25%	0	0 0%	4
Totals Total Responses Column Total	1	2	1	0	0	4
The security o	f your pension be	enefit				
Confederation - Oct 30 Count Row %	1 25%	2 50%	0 0%	1 25%	0 0%	4
Totals Total Responses Column Total	1	2	0	1	0	4
The CAAT Plan	n's pension exper	tise				
Confederation - Oct 30 Count Row %	3 75%	0	1 25%	0 0%	0 0%	4
Totals Total Responses Column Total	3	0	1	0	0	4

#### 4. How likely are you to recommend this session?

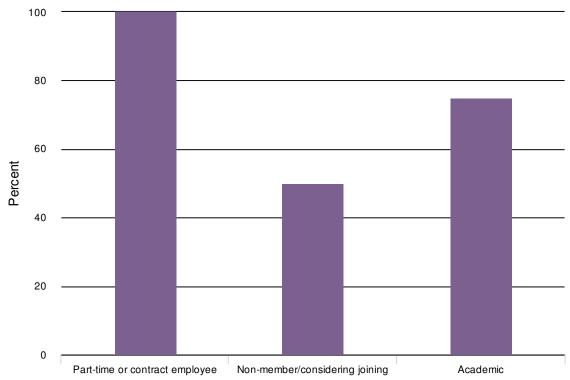


Segment	Value	Percent	% of Total	Responses
Confederation - Oct 30	Very likely	75%	75%	3
	Somewhat likely	25%	25%	1
	To	tal Responses	100%	4

- 5. Please provide us with any comments for improving future sessions:
- Confederation Oct 30

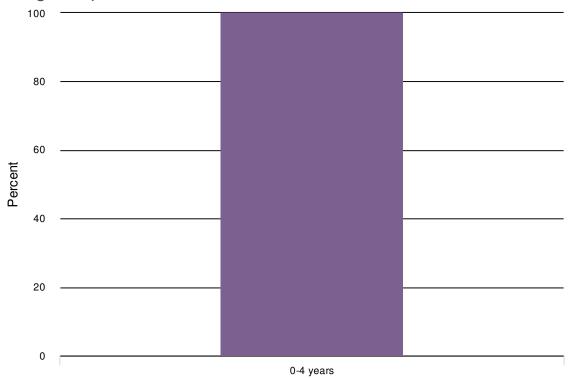
ResponseID	Response
180	Talk about how the money is grown
181	Very well presented and knowledgeable

#### 6. Please tell us about you: You are: (Check all that apply)



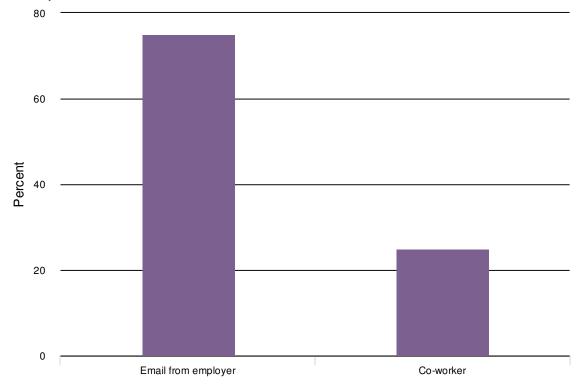
Segment	Value	Percent	% of Total	Responses
Confederation - Oct 30	Part-time or contract employee	100%	100%	4
	Non-member/considering joining	50%	50%	2
	Academic	75%	75%	3
	Total	Responses	225%	4

### 7. How long have you been a member of the CAAT Plan?



Segment	Value	Percent	% of Total	Responses
Confederation - Oct 30	0-4 years	100%	100%	1
	Т	otal Responses	100%	1

## 8. How did you learn about the session?



Segment	Value	Percent	% of Total	Responses
Confederation - Oct 30	Email from employer	75%	75%	3
	Co-worker	25%	25%	1
	Tota	al Responses	100%	4